

Test Monitoring Center

http://astmtmc.cmu.edu

GMAER Reference Test Activity

All Reference data completed 9/1/20 through 3/31/21

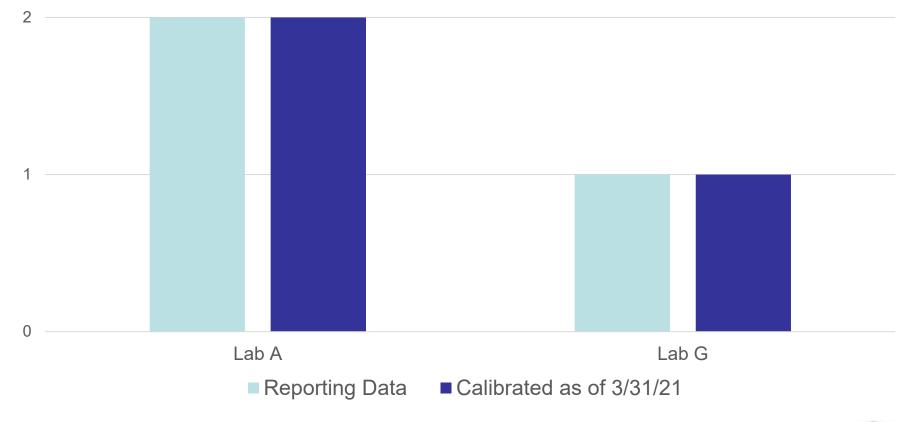
Summary of Activity

- Since 2019, Aeration % severity has been consistently milder than Pre-2017 severity.
 - Applies to reference oil (multiple reblends), baseline oil, and labs

GMAER Activity

| Test Status | Validity Code | # |
|---|------------------|---|
| Acceptable Calibration Test | AC | 3 |
| Statistically Unacceptable Calibration Test | OC | 0 |
| Aborted Calibration Test | XC | 0 |
| Invalid Calibration Test | LC | 0 |
| Total | | 3 |

3







GMAER - Failed Tests

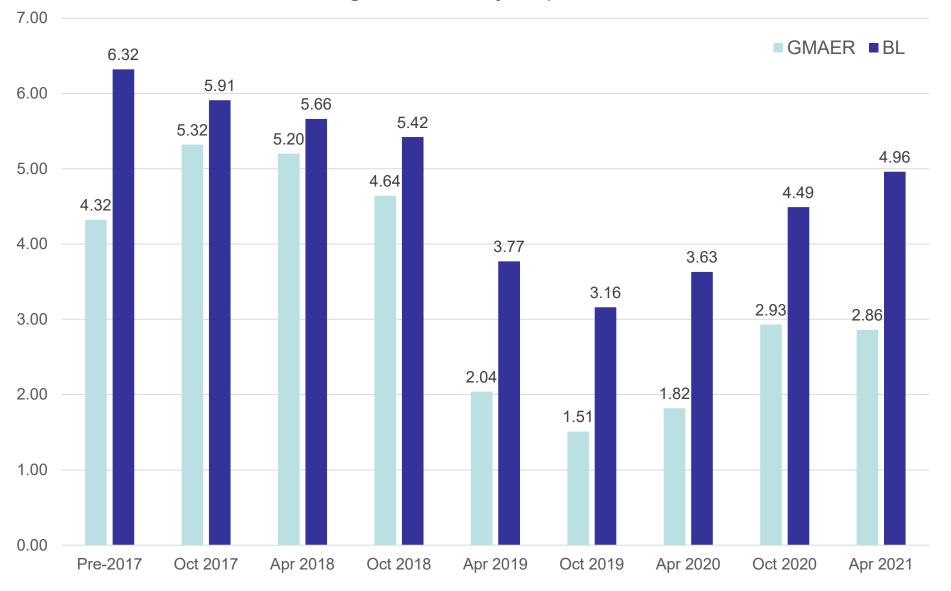
| Test Status | # |
|-----------------|---|
| No failed tests | - |
| Totals | 0 |

GMAER - Lost Tests*

| Test Status | # |
|---------------|---|
| No lost tests | - |
| Totals | 0 |

^{*}Invalid and aborted tests

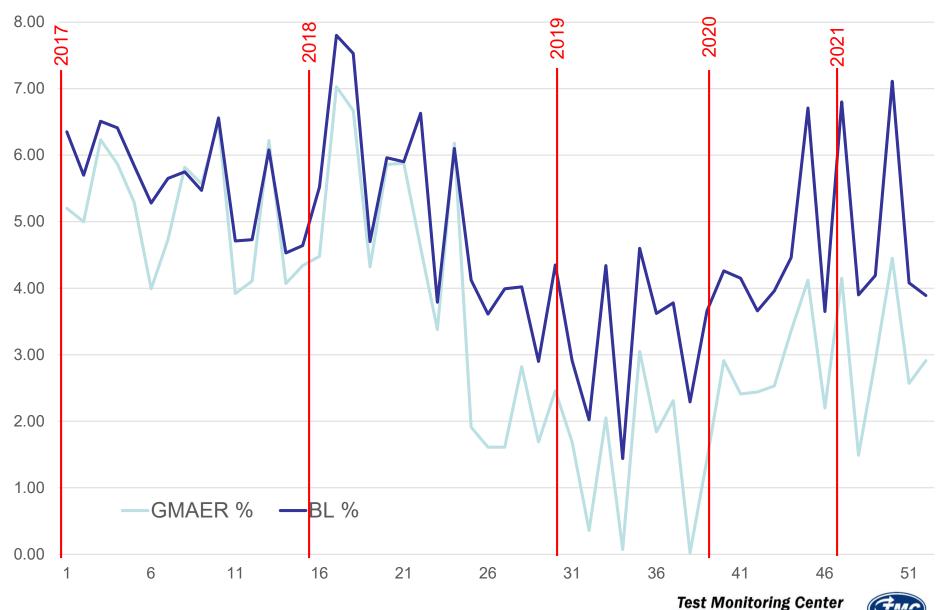
Average Aeration by Report Period





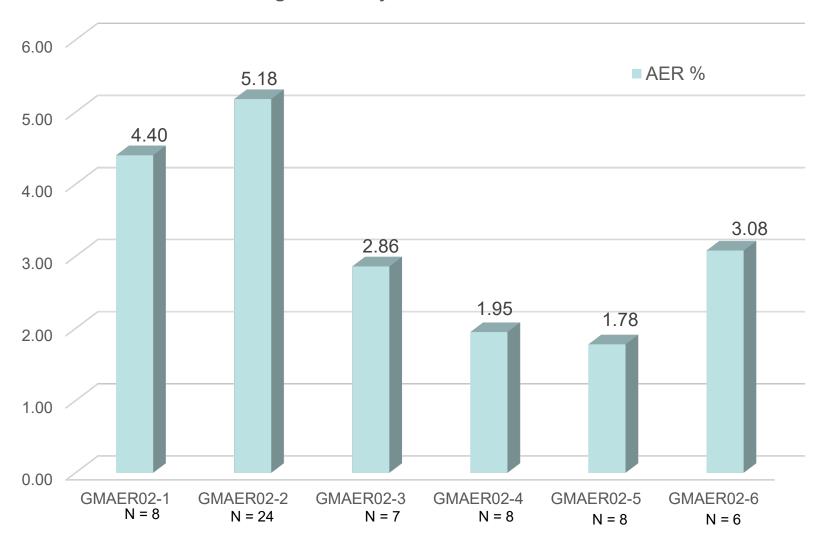


GMAER02 and GMAERBL Reference Test Results



http://astmtmc.cmu.edu

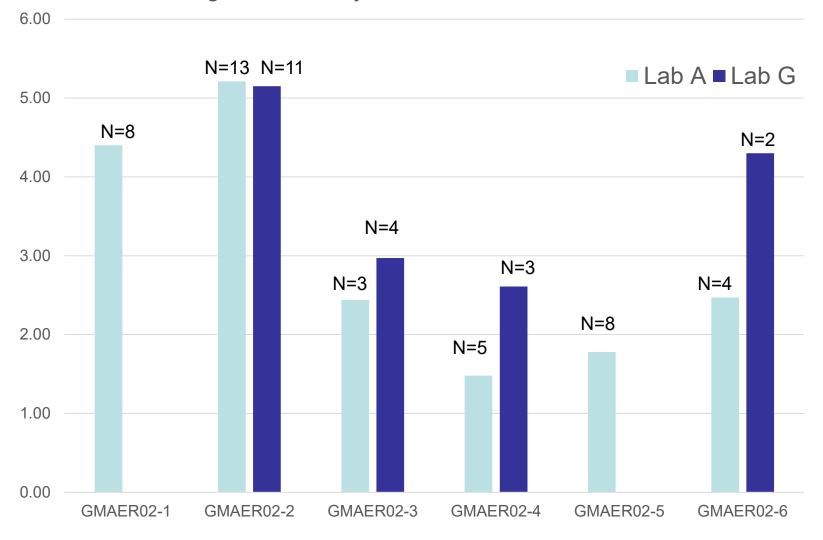
Average AER by Reference Oil Batch







Average Aeration by Lab and Reference Oil Blend







Reference Oil Inventory Estimated Life

| Oil | Original Quantity (gallons) | TMC Inventory (gallons) | Lab Inventory (samples) | Estimated Life |
|------------|--------------------------------|----------------------------|----------------------------|----------------|
| GMAER02-5 | 52 | 0 | 1 | < 6 months |
| GMAER02-6 | 50 | 15 | 3 | < 6 months |
| GMAER02-7 | 103 | 97 | 1 | ~1 year |
| GMAERBL-7* | 530 | 370 | - | ~1 year |

^{*}Reblend, GMAERBL-8, is being pursued

